Helene: What Now? What Next?

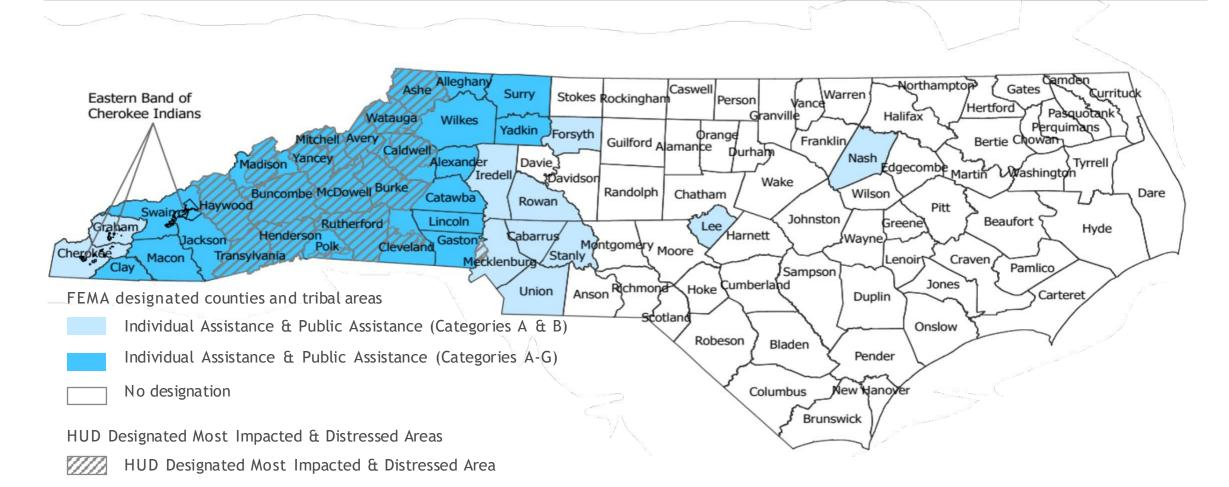
Dan Gerlach,

June 3, 2025

Prepared for: Buncombe

County

Original Estimates: Damage Widespread





How to Define Business Loss





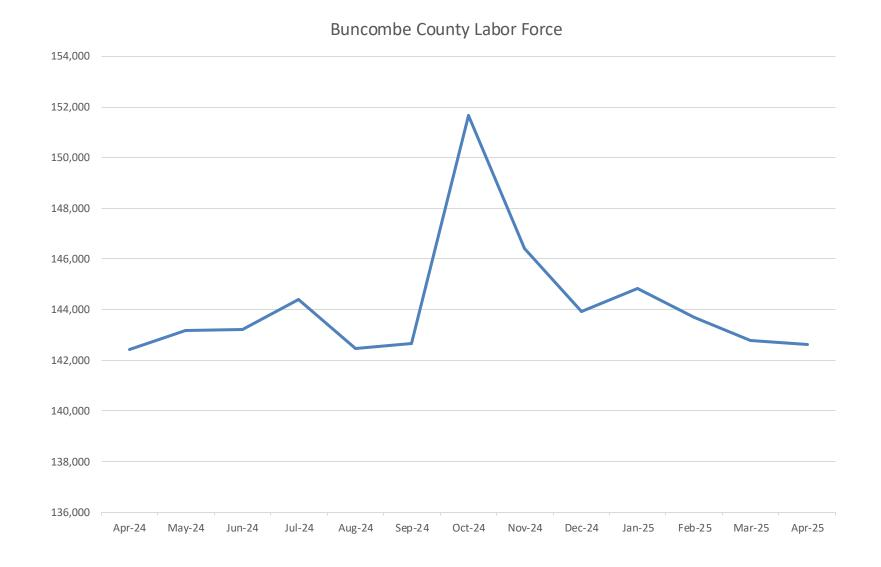


Physical Capital – loss of buildings, equipment, inventory Financial Capital – loss of revenue, additional costs imposed by Helene Human Capital – loss of jobs and loss of labor force

Detail on the 4th Q Economic Hit – Buncombe 52 Percent of Total Loss

Month of DOR Report	Decline from Trend (3-4% increase from 2023)	Estimated Total Economic Impact
October	(\$119 mm)	(\$321 million)
November	(\$189 mm)	(\$503 million)
December	(\$32 mm)	(\$86 million)
January & February	At or Above Trend	None ascribed
March	Below Trend	State Was Also Below
Total	(\$340 million)	(\$910 million)

Labor Force Is Stable After October Peak



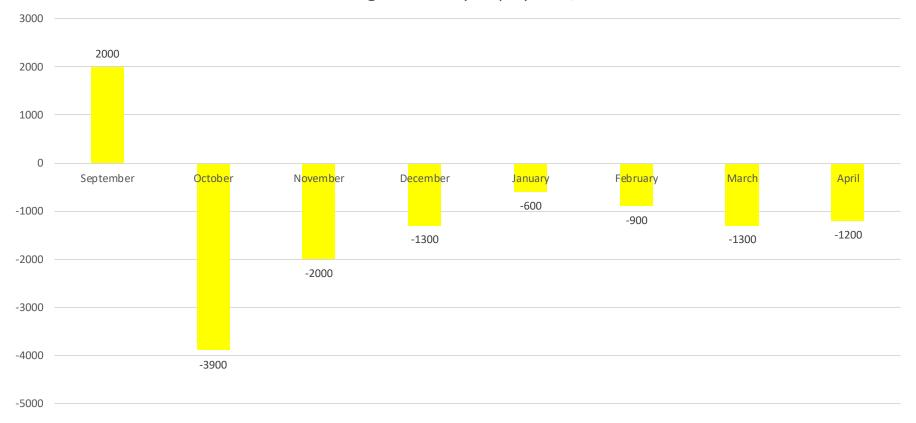
But Employment is Off Peak

Buncombe County Employment



Employment Damage Asheville MSA (3 Counties)

Year to Year Change in Industry Employment, Asheville MSA



What Sectors Are Affected?

Sector	April 2024	April 2025	Difference
Education/Health	36,000	37,100	+1,100
Trade/Trans/Util	35,500	35,200	-300
Leisure/Hospitality	27,400	25,000	-2,400
Prof/Business	19,300	19,800	+500
Manufacturing	19,200	18,800	-400

Unemployment Insurance Claims

Month	Regular UI	Disaster UI
September	262	0
October	3012	12
November	5234	986
December	4005	1138
January	1665	2308
February	991	2523
March	713	2333

Things to Ponder with Economy

- Is the stabilization real, or short-lived?
- Will hospitality and retail recover?
- Can labor force remain stable?
- What will make it better?

Things to Ponder Overall

- Reality that substantial progress has been made and substantial help and focus is still needed
- Complacency of false dawn
- Economic Diversification

Questions?

Dan Gerlach LLC

dangerlachnc@gmail.com

252-326-1191