Quarterly Financial Report

FOR THE QUARTER ENDING MARCH 31, 2024

BOARD OF COMMISSIONERS

Brownie Newman, Chair Parker Sloan, Vice Chair Jasmine Beach-Ferrara Amanda Edwards Martin Moore Terri Wells Al Whitesides

COUNTY MANAGER

Avril Pinder

FINANCE DIRECTOR

Melissa Moore

PREPARED BY

Finance Department



Table of Contents

Executive Summary	1
General Fund Overview	2
Solid Waste Overview	4
Capital Projects Overview	5
Investments	6
Donations	7
Appendix A – General Fund Major Revenue Sources	i
Appendix B – Net County Cost	ii
Appendix C – Capital Projects List	iii
Appendix D – Investments	iv
Appendix E – General Fund Budget Amendments	V
Appendix F – Fund Report	vi
Appendix G – Department Report	vii
Financial Policies	viii

BUNCOMBE COUNTY

QUARTERLY FINANCIAL REPORT

Fiscal Year 2024 Quarter 3

May 7, 2024

Executive Summary

I am pleased to present you with Buncombe County's Quarterly Financial Report for the quarter ended March 31, 2024. This report includes General Fund budget versus actual, Q3 FY2024 year to date actuals versus Q3 FY2023 year to date actuals, a summary of major revenue sources, current net county cost actuals, Solid Waste summary, Capital Project overview, investments, and donation activity.

General Fund Revenues:

- Budget of \$436.8 million, which includes \$24.6 million of appropriated fund balance.
- Actuals year to date total \$343.8 million, which is 83% of the amended budget and 3% greater than the same time prior year.
- Year end revenues are projected to be \$414.1 million, or 100.4% of budget (excluding appropriated fund balance).
- Prior year actuals totaled \$333.8 million.
- Current year increase in revenues is driven by the one-cent increase in property taxes.
- Property tax collections make up \$248.9 million, or 72%, of revenues.

General Fund Expenditures:

- Budget of \$436.8 million.
- Actuals year to date total \$299.3 million, which is 68.5% of the amended budget and 8.7% greater than the same time prior year.
- Year end expenditures are projected to be \$426.9 million, or 97.7% of budget. Between \$9.4 and \$16.2 million of fund balance is expected to be used, leaving approximately 16%-18% remaining.
- Prior year actuals totaled \$275.4 million.

Solid Waste Revenues:

- Budget of \$15.9 million, which includes \$3.7 million in appropriated fund balance.
- Actuals year to date total \$9.5 million, which is 78% of the amended budget and 13.7% greater than the same time prior year.
- Prior year actuals totaled \$8.4 million.
- Current year increase in revenues is driven by disposal rate adjustments. Rates were increased this year from \$43.75/ton at the landfill and \$47.75/ton at the transfer station to \$45/ton and \$52/ton, respectively.

Solid Waste Expenditures:

- Budget of \$15.9 million.
- Actuals year to date total \$8.4 million, which is 52.8% of the amended budget and 17.2% greater than the same time prior year.
- Prior year actuals totaled \$7.2 million.
- Current year increase in expenditures is driven by timing of cost recovery from the cost allocation plan, along with an increase in capital outlay for equipment and maintenance costs.

County Capital Projects:

- Budget of \$143.8 million.
- Life to date expenditures total \$49.1 million, or 34.1% of budget.
- Due to the long-term nature of capital projects, a significant portion of expenditures may not occur in the year the budget was established.

The information following this summary will give a more in-depth look at the County's overall standing at the end of this quarter.

Melissa Moore Finance Director

General Fund Overview

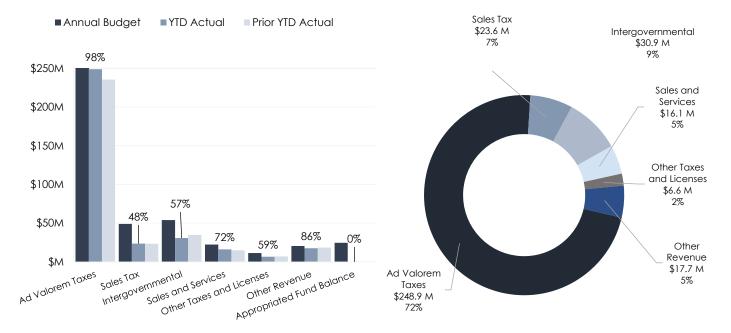
Majority of revenues are tracking in line with expectations falling around 75% of the budgeted amount. Ad valorem taxes are largely collected between November-January, resulting in a higher actual to budget percentage. Local option sales tax is received on a three-month lag and is currently behind projections due to a decline in growth of sales tax. Intergovernmental revenues include grant revenue which is dependent on grant spending and reimbursement timing. The difference is also due to a decline in Medicaid Hold Harmless distributions. Other taxes and licenses are lagging behind budget due to a decline in houses sold resulting in deed excise taxes lagging behind budget. See "General Fund Major Revenue Sources" for additional information.

Q3 FY2024 Revenues

General fund revenues budgeted, YTD actual, and prior YTD actual*

Q3 FY2024 Revenues by Type

eted, YTD actual, General fund YTD actual revenues



^{*}Percentage labels represent actual revenues as a percent of budget

As of March 31, 2024, most expenditure actuals are approximately 75% of the budgeted amount, which is in line with expectations. Other financing sources and uses often occur on event for grant matching and in Q1 for annual interfund transfers resulting in a higher actual to budget percentage. Economic & Physical Development expenses are slightly behind due to the timing of incentive payments. Furthermore, \$16M of debt service will be paid in Q4 which makes up 80% of the budgeted amount.

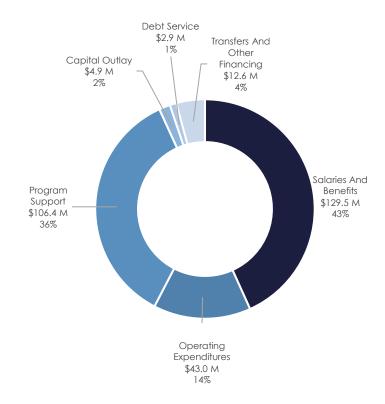
Q3 FY2024 Expenditures by Function

General fund expenditures budgeted, YTD actual. and prior YTD actual*

*Percentage labels represent actual expenditures as a percent of budget

Q3 FY2024 Expenditures by Type

YTD Actual General fund expenditures by major expenditure categories



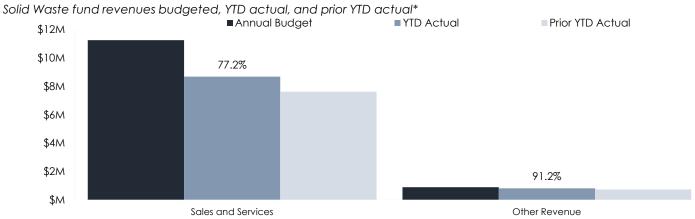
Solid Waste Overview

Solid Waste is made up of the Landfill and Transfer Station. The Transfer Station serves as a drop-off location for residential and commercial waste, which is then transferred to the Landfill.

Year to date actual revenues as of Q3 FY2024 are trending greater than prior year due to disposal rate increases. Rates have been updated from \$43.75/ton at the Landfill and \$47.75/ton at the Transfer Station to \$45/ton and \$52/ton, respectively.

Year to date actual expenditures in FY2024 are greater than prior year mainly due to cost recovery from the cost allocation plan being recorded earlier in the year than prior year, greater maintenance and repair operating costs, and capital equipment in the current year. Debt service of \$2.6M will be paid in Q4, which makes up 90% of the budgeted amount.

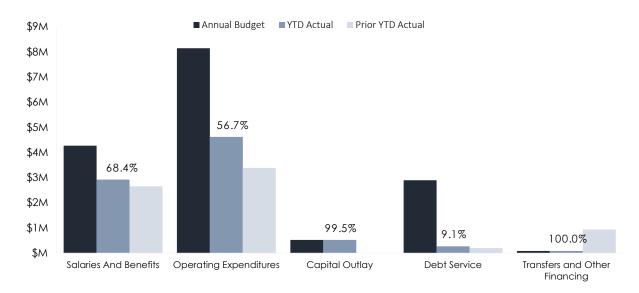
Q3 FY2024 Revenues



^{*}Percentage labels represent actual revenues as a percent of budget

Q3 FY2024 Expenditures by Category

Solid Waste fund expenditures budgeted, YTD actual. and prior YTD actual*

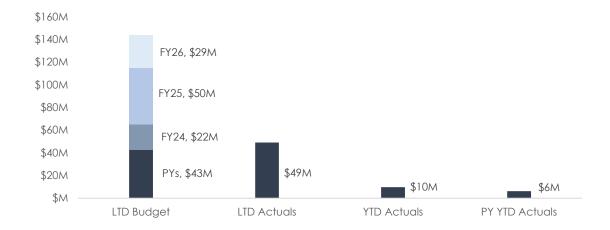


^{*}Percentage labels represent actual expenditures as a percent of budget

Capital Projects

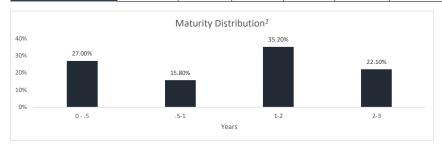
Capital projects are typically owned and funded by the County. Capital projects include construction, renovation, demolition projects, major maintenance, or acquisition of land or other assets. On an annual basis, capital projects are presented to the Board for approval. Capital projects typically take years to complete due to the extensive amount of work that must go into planning, procuring goods and services, designing, and construction. Life to date budget below depicts the estimated spend through FY26. See Appendix C for more information.

Capital Project Expenditures



Investments Overview

	NCCMT	NCIP	Chandler	NC Class	Regions (Unspent Bond Proceeds)	Total
Average Maturity (days)	25	39	434.35	28	N/A	
Average Modified Duration ¹	N/A	N/A	1.13	N/A	N/A	
Average S&P/Moody Rating	AAAm/ AAA-mf	AAAm/ N/A	AA+/ Aaa	AAAm/ N/A	N/A	
Income Earned QTD	1,637,995	1,577,525	385,970	613,096	144,748	4,359,334
Income Earned YTD	4,918,253	3,016,761	936,162	613,096	329,478	9,813,749
Assets Under Management	80,426,135	131,474,084	37,564,753	64,613,096	22,045,957	336,124,026



1 Not reported by NCIP, NCCMT, NC Class
2 As NCIP, NCCMT, NC Class are akin to money market funds (investing in short-term debt) they are excluded from the maturity distribution above.

	YTD Investment Earnings ³	Cash Invested⁴	Unspent Bond Proceeds
General	7,559,360	219,469,660	118,008
Air Quality	21,450	694,211	-
BCSF Operating	13,477	433,129	-
911	71,910	2,515,142	-
Special Programs	19,157	1,562,804	-
ROD Automation	14,706	486,317	-
Opioid Settlement	71,890	2,041,765	-
Woodfin PDF	19	1,179	1,179
Forfeitures	23,284	723,068	-
Sondley Estate Trust Fund	26,451	883,061	-
Public School Capital Needs Fund	934,512	26,382,000	7,038,782
Grant Projects	35,070	25,800,632	-
AB Tech	621,361	19,335,232	7,272
Capital Project	179,098	13,687,331	13,687,331
Landfill	-	1,192,663	1,192,663
Solid Waste	591,987	19,894,524	723
Real-Time Intelligence Center	672	36,022	-
Inmate Commissary	29,011	985,284	-
Total:	10,213,415	336,124,026	22,045,957

³ Difference from income earned YTD is due to accrual accounting 4 Estimate based off of equity in pooled cash



Total Rate of Return:	1 Month	3 Months	12 Months	Since Inception
Chandler	0.34%	0.64%	3.80%	0.69%
Chandler Benchmark*	0.36%	0.58%	3.68%	0.71%
NCIP	5.39%	5.57%	5.52%	N/A
NCCMT	5.24%	N/A	5.28%	3.71%
NC Class	5.43%	N/A	N/A	2.54%

*ICE BofA 0-3 Yr US Treasury Index

Donations

The Board-adopted Donation Policy identifies cash, cash equivalent, or real or personal property as acceptable donations. Donations may only be accepted when they have a purpose consistent with Buncombe County's goals and objectives. Buncombe County may choose to reject donations with an implied or express condition of advocacy or discrimination based on political, religious, or other group affiliation.

DONATIONS MADE TO BUNCOMBE COUNTY - FY24 - FOR THE QUARTER ENDING MAR 31	 otal _
Monetary:	\$ 49,015
Agriculture and Land Resources	1,550
Division of Social Services	17,564
Family Justice Center	1,000
Library	9,150
Public Health	1,200
Sheriff's Office	18,471
Transportation	80
Grand Total	\$ 49,015

Appendix A General Fund Major Revenue Sources

Property Tax

Property taxes are the single largest source of revenue for counties in North Carolina, accounting for 61.9% of Buncombe County's General Fund budgeted revenues for FY2024. Both real property and personal property are subject to taxation unless specifically exempted or excluded. Property values are assessed January 1st of each year, are due September 1st, and are payable without interest at any time through the following January 5th. This results in the largest portion of property taxes being received in December and early January of the fiscal year.

FY2024 Estimated Property Tax Revenue		
Assessed Valuation		\$ 51,224,726,097
Tax Rate per \$100 of Assessed Valuation	Х	\$ 0.498
Tax Levy		\$ 255,099,136
Estimated Collection Rate	х	99.75%
Estimated Revenue		\$ 254,461,388
Value of 1 Cent		\$ 5,109,666

At the end of the third quarter, \$248.9 million of property tax revenues were received which is 98% of the budgeted amount. Last year the collection rate was 99.78%.

Sales Tax

The County levies four local-option retail sales and use taxes that total 2.25%. Approximately 65% of the 2.25% levied by the County impacts the General Fund:

0370 01 111	c 2.2070 ic vica by	the county impacts the c	cherair and.
Amount	State Legislation G.S. 105 -	Local Legislation/ Commission Action	Distribution and Use Restrictions
1%	Article 39	Senate Bill 888 Ratified June 21, 2016	50% School Capital Commission Fund Remaining proceeds distributed to other taxing districts and County General Fund.
0.50%	Article 40		30% Public Schools ADM Capital Projects Fund Remaining proceeds distributed to other taxing districts and County General Fund.
0.50%	Article 42		60% Public Schools ADM Capital Projects Fund Remaining proceeds distributed to other taxing districts and County General Fund.
0.25%	Article 46	Resolution #17-06-03 Adopted June 6, 2017	100% Article 46 Capital Projects Fund (currently designated for AB-Tech capital and operating needs).

Sales tax is tracked closely throughout the year given its unpredictable and volatile nature. Economic trends such as consumer spending, inflation, and unemployment rates correlate with sales tax revenues. Sales tax proceeds are collected by retailers and remitted to the NC Department of Revenue (DOR). The DOR allocates a portion of the revenues to counties on either a point-of-origin or per capita basis based on statutes governing each article of sales tax. The remittance and distribution schedule results in a three month lag in sales tax receipts.

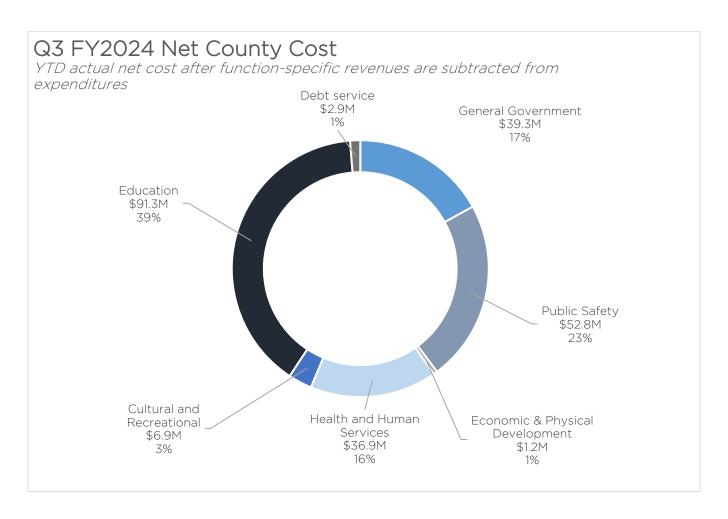
At the end of the third quarter, \$23.6 million, or 48.3%, of estimated sales tax revenues were received.

Intergovernmental

Intergovernmental revenues include grants and programmatic payments from federal, state, and other local government units. These revenues account for 13% of General Fund budgeted revenues. The majority of these revenues are generated from the County's Health and Human Services function, which is comprised of Public Health, Social Services, and other Youth and Aging Services. These services generate approximately 82.2% of all intergovernmental revenues. These revenues are often received on a reimbursement basis. At the end of the third quarter, \$30.9 million, or 57.2%, of estimated intergovernmental revenues were received.

Appendix B Net County Cost

The net county cost breakdown of General Fund expenditures provides information on the functions that are supported by general purpose revenues such as property tax and sales tax. This breakdown nets out other revenues such as state and federal allocations and program generated revenues, creates a more precise way to view direct cost impact to property taxpayers, and shifts the ranking of functions by expenditures in notable ways. For example, the total expenditures budget for Health and Human Services is higher than the budgeted amount for Public Safety but as shown below, this relationship is reversed after intergovernmental and other Health and Human Services-specific revenues are considered.



Appendix C Capital Projects List

Project Complete No. Str. S	COLUNITY CARITAL DDG IFOTS				Japitai Proj	ects List					
Complete N Color	COUNTY CAPITAL PROJECTS	Duningt						Proje	ected Spend		
XPENDITURE BY PROJECT ofes Budget YID Actual LTD Actual Nof Excended FY2024 FY2025 FY2026 FY2027 FY2028 Land 314 Administration 4,663.994 - 4,662.974 100.0%				03 EV2024							
Section Sect	EXPENDITURE BY PROJECT		Budget		LTD Actual	% of Expended	FY2024	FY2025	FY2026	FY2027	FY2028+
Section Creek Tower Retroft X	Debt										
V20 Garren Crook Tower Retrofit X 881,825 6,273 637,249 72,0%	-und 341 Administration		4,663,994	-	4,662,974	100.0%	=	=	=	-	-
Selected Devices Selected Services S	Emergency Services										
New Note New Note	FY20 Garren Creek Tower Retrofit	X	884,825	6,273	637,249	72.0%	-	-	-	-	-
Petalognement 376,940 8,925 25,425 6,7% 551,515	General Services										
Y/20 Flect and General Services Complex 10,084,093 443,067 892,577 8,9% 3,900,000 5,291,516 - - Y20 Interchange Building 480,641 17,400 17,400 3,7% 45,000 406,241 - - Y20 Jal Mezzanine Medial Screen artimoses 380,000 - </td <td>Detention Center Cooling Tower Replacement</td> <td></td> <td>376.940</td> <td>8.925</td> <td>25.425</td> <td>6.7%</td> <td>351.515</td> <td>_</td> <td>_</td> <td>_</td> <td>_</td>	Detention Center Cooling Tower Replacement		376.940	8.925	25.425	6.7%	351.515	_	_	_	_
Y20 Interchange Building	FY20 Fleet and General Services		,.	-,-	-,		,				
\times	Complex		10,084,093	443,067	892,577	8.9%	3,900,000	5,291,516	-	-	-
Variations 318,000 - 0,0% 20,000 298,000 - - - - -	Y20 Interchange Building		468,641	17,400	17,400	3.7%	45,000	406,241	=	-	-
Y2O Park Library Exterior Wash	Y20 Jail Mezzanine Metal Screen										
Y2O Parking Lot Improvements	Partitions		318,000	-	-	0.0%	20,000	298,000	-	-	-
Countywide	Y20 Pack Library Exterior Wash	Χ	192,500	=	15,700	8.2%	-	=	=	=	=
Countywide	Y20 Parking Lot Improvements										
Y20 Register of Deeds Building	Countywide		946,523	729,122	915,684	96.7%	30,839	-	-	-	-
Y20 Register of Deeds Building	TV20 Darks and Degraption Districts	~	707.605		00.404	10.00/					
Invelope		X	787,665	-	99,484	12.6%	-	-	-	-	-
Y20 Ropairs For Libraries X 366,978 29,938 366,978 100,0% - - - - - -		V	ECO 47E		FF1.000	00.70/					
Y20 Rof Replacements	•						-	-	-	-	-
Y20 Soccer Complex							=	-	-	-	-
Marging Marg		X	466,900	-	401,210	85.9%	-	-	-	-	-
\text{Y21 Courthouse Repairs} & 596_239 & 216_313 & 224_867 & 47.9 47.9\text{ 47.9											
Y21 Jali Repairs 786,358 2,650 0,3% 85,690 698,018 - -		X						-	-	-	-
Y21 Solar on Public Facilities				216,313				=	=	-	-
Y22 Ad Coxe Interior Renovation 1,213,615 968,358 1,170,834 96.5% 42,781									-	-	-
Y22 Administration Building			10,592,728	1,267,836	9,857,117		92,483	643,128	-	-	-
invelope Repair	Y22 40 Coxe Interior Renovation		1,213,615	968,358	1,170,834	96.5%	42,781	-	-	-	-
Y22 BAS System for Detention 174,052 - 0.0% 174,052 - 0.0% - 174,052 - 0.0% -	Y22 Administration Building										
Penter 174,052 0.0% - 174,052	Envelope Repair		2,458,869	98,400	114,801	4.7%	1,172,034	1,172,034	=	-	-
Penter 174,052 0.0% - 174,052	Y22 BAS System for Detention										
Y22 Lake Julian Bathroom	Center		174.052	=	-	0.0%	-	174.052	=	-	-
Additions 674,160 16,234 43,485 6.5% 486,950 143,725			,					,			
Y22 New Restroom Facility for yorks Park			674 160	16 234	43 485	6.5%	486 950	143 725	_	-	_
Sports Park X 159,000 11,944 142,127 89.4% - - - - - - - - Y22 Planning for Forward Facing Suilding 200,000 29,975 168,000 84.0% 32,000 - - - - - Y22 Solar Panel Installation Phase 2 X 400,000 45,186 330,237 82.6% - - - - - - Y23 Electric Vehicle Charging 120,000 9,920 78,100 65.1% 41,900 - - - - - Y23 EMS East Base Construction 6,600,000 367,428 367,428 5.6% - 460,000 5,772,572 - - Y23 Eyas Facility Assessment - - - - - - - - Y24 Enovation 4,010,000 184,975 246,037 6.1% 170,000 1,800,000 1,793,963 - - Y23 Library Renovation decision 691,654 - - - - - - - Y23 Solar on Schools & Public Suildings 8,000,000 494,177 1,258,226 15.7% 1,370,887 1,370,887 4,000,000 - - Y23 West Asheville EMS Base			07 1,100	10,20 1	10, 100	0.070	100,000	1.10,720			
Y22 Planning for Forward Facing shilding 200,000 29,975 168,000 84.0% 32,000		X	159 000	11 944	142 127	89.4%	_	_	_	_	_
Building 200,000 29,975 168,000 84.0% 32,000		Λ.	155,000	11,544	172,127	05.470					
Y22 Solar Panel Installation Phase 2 X 400,000 45,186 330,237 82.6%			200.000	29 975	168 000	84 0%	32 000	_	-	_	_
Y23 Electric Vehicle Charging infrastructure 120,000 9,920 78,100 65.1% 41,900			200,000	25,575	100,000	0-1.070	32,000				
Y23 Electric Vehicle Charging infrastructure 120,000 9,920 78,100 65.1% 41,900	Y22 Solar Panel Installation Phase 2	X	400.000	45 186	330 237	82.6%	_	_	_	_	_
Infrastructure 120,000 9,920 78,100 65.1% 41,900		/\	100,000	75,100	330,237	02.070					
Y23 EMS East Base Construction 6,600,000 367,428 367,428 5.6% - 460,000 5,772,572			120,000	0.020	70 100	6E 19/	41.000				
Y23 Facility Assessment - Renovation 4,010,000 184,975 246,037 6.1% 170,000 1,800,000 1,793,963 Renovation Pending Swannonoa Library Y23 Library Renovation decision 691,654 0.0% Y23 Solar on Schools & Public Suildings 8,000,000 494,177 1,258,226 15.7% 1,370,887 1,370,887 4,000,000 Y23 West Asheville EMS Base			120,000	3,320	76,100	03.1%	41,500				
Y23 Facility Assessment - Renovation 4,010,000 184,975 246,037 6.1% 170,000 1,800,000 1,793,963 Renovation Pending Swannonoa Library Y23 Library Renovation decision 691,654 0.0% Y23 Solar on Schools & Public Suildings 8,000,000 494,177 1,258,226 15.7% 1,370,887 1,370,887 4,000,000 Y23 West Asheville EMS Base	EV23 EMS East Base Construction		6,600,000	367.428	367.428	5.6%		460,000	5 772 572	_	_
Renovation 4,010,000 184,975 246,037 6.1% 170,000 1,800,000 1,793,963 Pending Swannonoa Library Y23 Library Renovation decision 691,654 0.0%			0,000,000	307,420	307,420	3.0%		400,000	5,772,572	-	
Pending Swannonoa Library (*Y23 Library Renovation decision 691,654 0.0%			4.010.000	19.4 Q7F	216 077	£ 10/	170 000	1800.000	1707.067		
Swannonoa Library Y23 Library Renovation decision 691,654 0.0%		Ponding	4,010,000	104,373	240,037	0.1%	170,000	1,600,000	1,733,903		
Library Y23 Library Renovation decision 691,654 0.0%											
Y23 Library Renovation decision 691,654 0.0%											
Y23 Solar on Schools & Public Buildings 8,000,000 494,177 1,258,226 15.7% 1,370,887 4,000,000 Y23 West Asheville EMS Base	V27 Library Danayatian	-	601.05.4			0.00/					
Buildings 8,000,000 494,177 1,258,226 15.7% 1,370,887 1,370,887 4,000,000 Y23 West Asheville EMS Base		decision	691,654	= '	-	0.0%	= '	- 1	-	-	-
Y23 West Asheville EMS Base			0.000.00=	40	100000		1770 007	1 770 005	40000		
			8,000,000	494,177	1,258,226	15.7%	1,370,887	1,370,887	4,000,000	-	-
esign 650,000 34,500 34,500 5.3% 123,100 492,400											
	Design		650,000	34,500	34,500	5.3%	123,100	492,400	=	-	-

Appendix C Capital Projects List

COLUMN CARRELL BROKESTO				Japitai F10j	CCt3 List					
COUNTY CAPITAL PROJECTS					_		Proje	cted Spend		
	Project		07 5 (000)							
EVENDENDE DV DDG JEGT	Complete/N	5 1 1	Q3 FY2024	LTDALL	04 - 6 = -	EV0004	E) (000E	E) (0000	E) (0007	F\/0000.
EXPENDITURE BY PROJECT	otes	Budget	YTD Actual	LTD Actual	% of Expended	FY2024	FY2025	FY2026	FY2027	FY2028+
FY24 200 College St. Renovation FY24 35 Woodfin Renovation for		2,500,000	-	-	0.0%	698,760	1,801,240	-	-	-
		0.250.000			0.00/	000.000	C 70F 000	745.000		
Forward Facing Facility		8,250,000	-	-	0.0%	800,000	6,705,000	745,000	-	-
FY24 Comprehensive Facility		1075 005	10.000	10.000	1.00/	171 700	1 000 705			
Assessment Renovation & Repair		1,235,625	12,000	12,000	1.0%	131,300	1,092,325	-	-	-
FY24 County Courthouse		15 000 571			0.00/	250,000	7 407 000	7 407 000		
Renovation & Repair		15,096,571	-	-	0.0%	250,000	7,423,286	7,423,286	-	-
FY24 Countywide Paving (includes		7.077.750			0.00/		7 0 7 7 7 5 0			
Lake Julian Park)		3,033,350	-	-	0.0%	-	3,033,350	-	-	-
FY24 Detention Center Facility		1705 400	507.767	F07.707	70.00/	07.677	700 400			
Assessment Renovation & Repair		1,325,492	527,363	527,363	39.8%	97,637	700,492	-	-	-
EVOA New Character Fredhiston D.		4 010 000	E 010	F 010	A 101	202.222	1000000	0100701		
FY24 New Storage Facility - Design	Canadad	4,212,000	5,616	5,616	0.1%	200,000	1,900,000	2,106,384	-	-
Warren Wilson Pool	Canceled	300,000	-	-	0.0%	-	-	-	-	
Governing Body		07.475			0.00/					
BOC Contingency		23,435	-	-	0.0%	-	-	-		-
Information Technology		200 442	10.014	170 410	CO 10/		60.006			
FY21 Broadband Projects		200,442	19,814	138,416	69.1%	-	62,026	-	-	-
EVOA Eine Chatian Alastina (Danier		0.000.000			0.00/	0.000.000				
FY24 Fire Station Alerting/Paging		2,000,000	-	-	0.0%	2,000,000	-	-	-	-
IT D. I. I. I. I. I. C. C	V				00.004					
IT Redundant Network Configuration	X	1,000,000	-	960,113	96.0%	-	-	-	-	-
Interfund Transfers		15 600 750	0.475.000	15 570 0 40	00.00/					
Fund 341 Administration		15,602,759	2,435,290	15,538,049	99.6%	-	-	-	-	-
Library		0.077.400		6.001.001	00.00/					
East Asheville Library	X	6,977,466	-	6,901,091	98.9%	-	-	-	-	-
Pack Library Fire Suppression	V	077 170		070 500	00.00/					
System	X	233,439	-	232,580	99.6%	-	-	-	_	-
Recreation Services										
FY20 Grading and Paving of Old		100.000			0.00/		100.000			
Playground at Lake Julian		180,000	-	-	0.0%	-	180,000	-	-	-
FY20 Lake Julian Shelter		100.000		FO 107	F0.00/		40.007			
Replacements		100,000	-	50,193	50.2%	-	49,807	-	-	-
FY22 Buncombe County Sports Park		00.500	11 450	77 470	00.00/					
Dog Park	X	80,500	11,450	77,479	96.2%	-	-	-	-	-
FY23 Recreation Services Master		715 175	61.000	60.577	10.00/	050 500				
Plan		315,175	61,200	62,577	19.9%	252,598	-	-	-	-
Greenways Contingency		148,849	-		0.0%	-	-	-	-	-
Hominy Creek Greenway	D It	80,000	=	-	0.0%	=	-	-	-	80,000
Outlined Charles Deals	Pending	150,000			0.00/					
Orchard Street Park	proposal	150,000	-	-	0.0%	= 1	=	-	-	-
Reems Creek Greenway		600,000	-	-	0.0%	-	4.004.507	-	-	600,000
Riverside Park		4,064,503	= 1	=	0.0%	=	4,064,503	=	=	-
Sidewalks - General	V/	207,000	-	-	0.0%	-	207,000	-	-	-
Silverline Park	X	650,000	650,000	650,000	100.0%	-	-	-	-	-
Whitewater Wave		2,565,497	-	-	0.0%	-	2,565,497	-	-	-
Woodfin Greenway: Beaverdam		4.000.555	07.000	07.000	0.704		1007.77	1007.57		
Creek		4,060,557	93,089	93,089	2.3%	-	1,983,734	1,983,734	-	-
Woodfin Greenway: Highway 251		10,992,444	965,185	965,185	8.8%	-	5,013,630	5,013,630	-	-
Total Capital Projects		143,784,921	9,760,979	49,053,548	34.1%	12,706,846	49,731,890	28,838,568	-	680,000

Appendix D Investments: Asset Listing

INVESTMENT HOLDINGS 3/31/2024 Source of Interes									
INVESTMENT DESCRIPTION	Issuer	Investment Type	Par Amount	Cost	Market Value	Valuation	Maturity	Rate	
North Carolina Capital Management Trust (NCCMT): Government Portfolio	N/A	NCCMT	80,426,135	80,426,135	80,426,135	Amortized Cost	N/A	5.220%	
North Carolina Investment Pool (NCIP)	N/A	NCIP	131,474,084	131,474,084	131,474,084	Amortized Cost	N/A	5.380%	
NC Class Cash held by Chandler	N/A N/A	NC Class Cash	64,613,096 1,064,753	64,613,096 1,064,753	64,613,096 1,064,753	Amortized Cost N/A	N/A N/A	5.410% N/A	
Regions	N/A	Unspent Bond Proceeds	22,045,957	22,045,957	22,045,957	N/A	N/A	Various	
FFCB	Federal Farm Credit Bank	Agency	1,000,000	998,910	996,598	IDC	5/16/2024	2.625%	
FFCB	Federal Farm Credit Bank	Agency	1,000,000	997,060	995,545	IDC	11/18/2024	4.500%	
FFCB	Federal Farm Credit Bank	Agency	1,000,000	995,720	970,889	IDC	2/25/2025	1.750%	
FFCB	Federal Farm Credit Bank	Agency	1,000,000	995,490	975,729	IDC	4/1/2025	2.510%	
FFCB	Federal Farm Credit Bank	Agency	1,000,000	995,400	989,692	IDC	2/26/2026	4.125%	
FFCB	Federal Farm Credit Bank		1,000,000	997,920	1,000,551		3/9/2026	4.750%	
FFCB	Federal Farm Credit Bank		1,000,000	1,002,120	986,590	IDC	4/28/2026	4.000%	
FFCB	Federal Farm Credit Bank		1,000,000	994,500	999,371		8/14/2026	4.500%	
FHLB	Federal Home Loan Bank	Agency	1,000,000	995,510	995,536		6/14/2024	3.125%	
FHLB	Federal Home Loan Bank	Agency	1,000,000	998,060	993,717		7/8/2024	3.000%	
FHLB	Federal Home Loan Bank	Agency	1,000,000	994,910	990,927		9/13/2024	3.250%	
FHLB	Federal Home Loan Bank	Agency	1,000,000	1,000,510	1,001,712		6/13/2025	5.125%	
FHLB	Federal Home Loan Bank	Agency	1,250,000	1,264,863	1,243,701	IDC	12/12/2025	4.500%	
FHLB	Federal Home Loan Bank	Agency	1,000,000	992,020	996,063	IDC	3/13/2026	4.500%	
FHLB	Federal Home Loan Bank	Agency	1,000,000	1,006,970	1,002,897	IDC	6/12/2026	4.750%	
FHLB	Federal Home Loan Bank	Agency	1,000,000	995,480	1,001,641	IDC	9/11/2026	4.625%	
US Treasury	Department of Treasury	US Treasury	1,000,000	958,594	998,095	IDC	4/15/2024	0.375%	
US Treasury	Department of Treasury	US Treasury	1,000,000	990,195	997,689		4/30/2024	2.500%	
US Treasury US Treasury	Department of Treasury Department of Treasury	US Treasury US Treasury	1,000,000 1,000,000	994,883 985.156	989,512 978,594		6/15/2024 10/31/2024	0.250% 1.500%	
US Treasury	Department of Treasury	US Treasury	1,000,000	970,156	975,078		12/31/2024	1.750%	
US Treasury	Department of Treasury	US Treasury	1,000,000	972,734	969,355		1/15/2025	1.125%	
US Treasury	Department of Treasury	US Treasury	1,000,000	938,945	956,362	IDC	3/31/2025	0.500%	
US Treasury	Department of Treasury	US Treasury	1,000,000	998,164		IDC	5/15/2025	2.750%	
US Treasury	Department of Treasury	US Treasury	1,000,000	991,211	975,781	IDC	6/15/2025	2.875%	
US Treasury	Department of Treasury Department of Treasury	US Treasury US Treasury	1,000,000	964,453 981,875		IDC IDC	8/15/2025 9/15/2025	3.125% 3.500%	
US Treasury US Treasury	Department of Treasury	US Treasury	1,000,000	999,570	991,758	IDC	10/15/2025	4.250%	
US Treasury	Department of Treasury	US Treasury	1,000,000	994,844	990,156	IDC	6/15/2026	4.125%	
US Treasury	Department of Treasury	US Treasury	1,000,000	990,859		IDC	7/15/2026	4.500%	
US Treasury	Department of Treasury	US Treasury	1,000,000	996,836	993,883		5/15/2024	0.250%	
US Treasury	Department of Treasury	US Treasury	1,000,000	997,578		IDC	8/15/2024	0.375%	
US Treasury	Department of Treasury	US Treasury	1,000,000	958,281		IDC	7/15/2025	3.000%	
US Treasury	Department of Treasury	US Treasury	1,000,000	990,898	985,703		1/15/2026	3.875%	
US Treasury	Department of Treasury	US Treasury	1,000,000	1,000,000	982,734	IDC	4/15/2026	3.750%	
US Treasury	Department of Treasury	US Treasury	1,250,000	1,230,127	1,225,195	IDC	5/15/2026	3.625%	
Total Investments			336,124,026	335,754,829	335,666,311				

Appendix D Investments: Transaction Summary (10/1/2023-3/31/2024)

Coupon 10755 3/13/2024 FEDERAL HOME LOAN BANKS 3.25 09/13/2024 0 0.00 0 Coupon 10755 11/9/2023 FEDERAL HOME LOAN BANKS 0.5 11/09/2023 0 0.00 0 0 0 0 0 0 0	Type	Account Short Name	Trade Date	Description	Quantity	Price	Amount
Cash Transfer 10755 2/14/2024 Cash -9,308,094 0.00 -9,308,094 Cash Transfer 10755 3/11/2024 Cash -2,110,625 0.00 -2,110,625 Cash Transfer Total 10755 3/8/2024 FEDERAL HOME LOAN BANKS 3.25 09/13/2024 0 0.00 0 Coupon 10755 3/14/2023 FEDERAL HOME LOAN BANKS 3.25 09/13/2024 0 0.00 0 Coupon 10755 11/9/2023 FEDERAL HOME LOAN BANKS 3.125 06/14/2024 0 0.00 0 Coupon 10755 11/9/2023 FEDERAL HOME LOAN BANKS 3.10 10/9/2023 0 0.00 0 Coupon 10755 12/12/2023 FEDERAL HOME LOAN BANKS 3.00 07/09/2024 0 0.00 0 Coupon 10755 12/12/2023 FEDERAL HOME LOAN BANKS 4.50 31/2026 0 0.00 0 Coupon 10755 12/12/2023 FEDERAL HOME LOAN BANKS 4.50 31/2026 0 0.00 0 Coupon 10755 12/13/2023 FEDERAL HOME LOAN BANKS 4.50 31/2026 0	Buy	10755	10/6/2023	UNITED STATES TREASURY 4.5 07/15/2026	1,000,000	99.09	-990,859
Cash Transfer 10755 3/II/2024 Cash -2,110,625 0.00 -2,110,625 Cash Transfer Total 23/B/2024 FEDERAL HOME LOAN BANKS 325 03/08/2024 0.00 0.00 0.00 Coupon 10755 3/B/2024 FEDERAL HOME LOAN BANKS 325 09/13/2024 0.00 0.00 0.00 Coupon 10755 11/9/2023 FEDERAL HOME LOAN BANKS 0.51/09/2023 0.00 0.00 0.00 Coupon 10755 12/4/2023 FEDERAL HOME LOAN BANKS 3.12/06/2024 0.00 0.00 0.00 Coupon 10755 12/4/2023 FEDERAL HOME LOAN BANKS 3.10 07/08/2024 0.00	Buy Total						-990,859
Caupon 10755 3/8/2024 FEDERAL HOME LOAN BANKS 3.25 03/08/2024 0 0.00 0 0 0 0 0 0 0 0 0 0 0 0 0 0 0	Cash Transfer	10755	2/14/2024	Cash	-9,308,094	0.00	-9,308,094
Coupon 10755 3/8/2024 FEDERAL HOME LOAN BANKS 3.25 03/08/2024 0 0.00 0 0 0 0 0 0 0 0 0 0 0 0 0 0	Cash Transfer	10755	3/11/2024	Cash	-2,110,625	0.00	-2,110,625
Coupon	Cash Transfer Total						-11,418,719
Coupon 10755 11/9/2023 FEDERAL HOME LOAN BANKS 0.5 11/09/2024 0 0.00 0 0 0 0 0 0 0 0 0 0 0 0 0 0 0	Coupon	10755	3/8/2024	FEDERAL HOME LOAN BANKS 3.25 03/08/2024	0	0.00	0
Coupon 10755 12/14/2023 FEDERAL HOME LOAN BANKS 3.125 06/14/2024 0 0.00 0 Coupon 10755 1/8/2024 FEDERAL HOME LOAN BANKS 4.5 03/13/2024 0 0.00 0 Coupon 10755 12/12/2025 0 0.00 0 0 Coupon 10755 3/13/2024 FEDERAL HOME LOAN BANKS 4.5 03/13/2026 0 0.00 0 Coupon 10755 12/13/2023 FEDERAL HOME LOAN BANKS 4.5 03/13/2026 0 0.00 0 Coupon 10755 12/12/2023 FEDERAL HOME LOAN BANKS 4.625 09/11/2026 0 0.00 0 Coupon 10755 3/11/2024 FEDERAL HOME LOAN BANKS 4.625 09/11/2026 0 0.00 0 Coupon 10755 12/20/2023 FEDERAL HOME LOAN BANKS 4.625 09/11/2026 0 0.00 0 Coupon 10755 12/20/2023 FEDERAL FARM CREDIT BANKS FUNDING CORP 0.68 12/20/2025 0 0.00 0 Coupon 10755 11/16/2023 FEDERAL FARM CREDIT BANKS FUNDING CORP 2.50 505/6/2024 0 </td <td>Coupon</td> <td>10755</td> <td>3/13/2024</td> <td>FEDERAL HOME LOAN BANKS 3.25 09/13/2024</td> <td>0</td> <td>0.00</td> <td>0</td>	Coupon	10755	3/13/2024	FEDERAL HOME LOAN BANKS 3.25 09/13/2024	0	0.00	0
Coupon 10755 1/8/2024 FEDERAL HOME LOAN BANKS 3.0 07/08/2024 0 0.00 0 Coupon 10755 12/12/2023 FEDERAL HOME LOAN BANKS 45 12/12/2025 0 0.00 0 Coupon 10755 3/13/2024 FEDERAL HOME LOAN BANKS 45 03/13/2025 0 0.00 0 Coupon 10755 12/13/2023 FEDERAL HOME LOAN BANKS 45 06/13/2025 0 0.00 0 Coupon 10755 12/12/2023 FEDERAL HOME LOAN BANKS 47.5 06/12/2026 0 0.00 0 Coupon 10755 12/20/2023 FEDERAL HOME LOAN BANKS 4625 09/11/2026 0 0.00 0 Coupon 10755 3/11/2024 FEDERAL FARM CREDIT BANKS FUNDING CORP 2.50 0 0.00 0 Coupon 10755 12/25/2024 FEDERAL FARM CREDIT BANKS FUNDING CORP 2.51 04/01/2025 0 0.00 0 Coupon 10755 11/16/2023 FEDERAL FARM CREDIT BANKS FUNDING CORP 2.510/46/2025 0 0.00 0 Coupon 10755 11/16/2023 FEDERAL FARM CREDIT BANKS FU	Coupon	10755	11/9/2023	FEDERAL HOME LOAN BANKS 0.5 11/09/2023	0	0.00	0
Coupon 10755 12/12/2023 FEDERAL HOME LOAN BANKS 4.5 12/12/2025 0 0.00 0 Coupon 10755 3/13/2024 FEDERAL HOME LOAN BANKS 4.5 03/13/2025 0 0.00 0 Coupon 10755 12/13/2023 FEDERAL HOME LOAN BANKS 5.125 06/13/2025 0 0.00 0 Coupon 10755 12/12/2023 FEDERAL HOME LOAN BANKS 5.125 06/13/2026 0 0.00 0 Coupon 10755 3/11/2024 FEDERAL HOME LOAN BANKS 4.625 09/11/2026 0 0.00 0 Coupon 10755 3/12/20/2023 FEDERAL FARM CREDIT BANKS FUNDING CORP 0.68 12/20/2023 0 0.00 0 Coupon 10755 12/25/2024 FEDERAL FARM CREDIT BANKS FUNDING CORP 1.75 02/25/2025 0 0.00 0 Coupon 10755 11/16/2023 FEDERAL FARM CREDIT BANKS FUNDING CORP 2.625 04/01/2025 0 0.00 0 Coupon 10755 11/16/2023 FEDERAL FARM CREDIT BANKS FUNDING CORP 2.625 05/16/2024 0 0.00 0 Coupon 10755 3/9/2024	Coupon	10755	12/14/2023	FEDERAL HOME LOAN BANKS 3.125 06/14/2024	0	0.00	0
Coupon 10755 3/13/2024 FEDERAL HOME LOAN BANKS 4.5 03/13/2025 0 0.00 0 Coupon 10755 12/13/2023 FEDERAL HOME LOAN BANKS 5.125 06/13/2025 0 0.00 0 Coupon 10755 12/12/2023 FEDERAL HOME LOAN BANKS 4.75 06/12/2026 0 0.00 0 Coupon 10755 37/12/2024 FEDERAL HOME LOAN BANKS 4.75 06/12/2026 0 0.00 0 Coupon 10755 37/12/2024 FEDERAL FARM CREDIT BANKS FUNDING CORP 0.68 12/20/2023 0 0.00 0 Coupon 10755 12/20/2023 FEDERAL FARM CREDIT BANKS FUNDING CORP 1.75 02/25/2025 0 0.00 0 Coupon 10755 10/12/023 FEDERAL FARM CREDIT BANKS FUNDING CORP 1.75 02/25/2025 0 0.00 0 Coupon 10755 11/16/2023 FEDERAL FARM CREDIT BANKS FUNDING CORP 2.51 04/01/2025 0 0.00 0 Coupon 10755 11/18/2023 FEDERAL FARM CREDIT BANKS FUNDING CORP 2.50 05/16/2024 0 0.00 0 Coupon 10755 3/9/2024 FEDERAL FARM CREDIT BANKS FUNDING CORP 4.75 03/09/2026 0 0.00 0 <	Coupon	10755	1/8/2024	FEDERAL HOME LOAN BANKS 3.0 07/08/2024	0	0.00	0
Coupon 10755 12/13/2023 FEDERAL HOME LOAN BANKS 5.125 06/13/2025 0 0.00 0 Coupon 10755 12/12/2023 FEDERAL HOME LOAN BANKS 4.75 06/12/2026 0 0.00 0 Coupon 10755 3/11/2024 FEDERAL HOME LOAN BANKS 4.625 09/11/2026 0 0.00 0 Coupon 10755 12/20/2023 FEDERAL FARM CREDIT BANKS FUNDING CORP 1.75 02/25/2025 0 0.00 0 Coupon 10755 12/25/2024 FEDERAL FARM CREDIT BANKS FUNDING CORP 1.75 02/25/2025 0 0.00 0 Coupon 10755 10/12023 FEDERAL FARM CREDIT BANKS FUNDING CORP 2.51 04/01/2025 0 0.00 0 Coupon 10755 11/16/2023 FEDERAL FARM CREDIT BANKS FUNDING CORP 2.625 05/16/2024 0 0.00 0 Coupon 10755 11/18/2023 FEDERAL FARM CREDIT BANKS FUNDING CORP 4.51 11/18/2024 0 0.00 0 Coupon 10755 3/9/2024 FEDERAL FARM CREDIT BANKS FUNDING CORP 4.75 03/09/2026 0 0.00 0 Coupon 10755	Coupon	10755	12/12/2023	FEDERAL HOME LOAN BANKS 4.5 12/12/2025	0	0.00	
Coupon 10755 12/12/2023 FEDERAL HOME LOAN BANKS 4,75 06/12/2026 0 0.00 0 Coupon 10755 3/11/2024 FEDERAL HOME LOAN BANKS 4,625 09/11/2026 0 0.00 0 Coupon 10755 12/20/2023 FEDERAL FARM CREDIT BANKS FUNDING CORP 0,68 12/20/2023 0 0.00 0 Coupon 10755 2/25/2024 FEDERAL FARM CREDIT BANKS FUNDING CORP 0,68 12/20/2055 0 0.00 0 Coupon 10755 10/1/2023 FEDERAL FARM CREDIT BANKS FUNDING CORP 2,51 04/01/2025 0 0.00 0 Coupon 10755 11/18/2023 FEDERAL FARM CREDIT BANKS FUNDING CORP 2,51 04/01/2024 0 0.00 0 Coupon 10755 3/9/2024 FEDERAL FARM CREDIT BANKS FUNDING CORP 4,55 03/09/2024 0 0.00 0 0 Coupon 10755 3/9/2024 FEDERAL FARM CREDIT BANKS FUNDING CORP 4,55 03/09/2026 0 0.00 0 Coupon 10755 10/28/2023 FEDERAL FARM CREDIT BANKS FUNDING CORP 4,5 08/14/2026 0 0.00 0 Coupon<	Coupon	10755	3/13/2024	FEDERAL HOME LOAN BANKS 4.5 03/13/2026	0	0.00	0
Coupon 10755 3/11/2024 FEDERAL HOME LOAN BANKS 4.625 09/11/2026 0 0.00 0 Coupon 10755 12/20/2023 FEDERAL FARM CREDIT BANKS FUNDING CORP 0.68 12/20/2023 0 0.00 0 Coupon 10755 2/25/2024 FEDERAL FARM CREDIT BANKS FUNDING CORP 1.75 02/25/2025 0 0.00 0 Coupon 10755 10/12/023 FEDERAL FARM CREDIT BANKS FUNDING CORP 2.51 04/01/2025 0 0.00 0 Coupon 10755 11/16/2023 FEDERAL FARM CREDIT BANKS FUNDING CORP 2.625 05/16/2024 0 0.00 0 Coupon 10755 11/18/2023 FEDERAL FARM CREDIT BANKS FUNDING CORP 2.625 05/16/2024 0 0.00 0 Coupon 10755 3/9/2024 FEDERAL FARM CREDIT BANKS FUNDING CORP 4.5 11/18/2024 0 0.00 0 Coupon 10755 10/28/2023 FEDERAL FARM CREDIT BANKS FUNDING CORP 4.5 11/18/20/26 0 0.00 0 Coupon 10755 2/26/2024 FEDERAL FARM CREDIT BANKS FUNDING CORP 4.0 04/28/20/26 0 0.00 0 Coupon </td <td>Coupon</td> <td>10755</td> <td>12/13/2023</td> <td>FEDERAL HOME LOAN BANKS 5.125 06/13/2025</td> <td>0</td> <td>0.00</td> <td></td>	Coupon	10755	12/13/2023	FEDERAL HOME LOAN BANKS 5.125 06/13/2025	0	0.00	
Coupon 10755 12/20/2023 FEDERAL FARM CREDIT BANKS FUNDING CORP 0.68 12/20/2023 0 0.00 0 Coupon 10755 2/25/2024 FEDERAL FARM CREDIT BANKS FUNDING CORP 1.75 02/25/2025 0 0.00 0 Coupon 10755 10/1/2023 FEDERAL FARM CREDIT BANKS FUNDING CORP 2.51 04/01/2025 0 0.00 0 Coupon 10755 11/16/2023 FEDERAL FARM CREDIT BANKS FUNDING CORP 2.625 05/16/2024 0 0.00 0 Coupon 10755 31/18/2023 FEDERAL FARM CREDIT BANKS FUNDING CORP 4.5 11/18/2024 0 0.00 0 Coupon 10755 3/9/2024 FEDERAL FARM CREDIT BANKS FUNDING CORP 4.5 03/09/2026 0 0.00 0 Coupon 10755 10/28/2023 FEDERAL FARM CREDIT BANKS FUNDING CORP 4.0 04/28/2026 0 0.00 0 Coupon 10755 2/26/2024 FEDERAL FARM CREDIT BANKS FUNDING CORP 4.15 03/04/2026 0 0.00 0 Coupon 10755 2/14/2024 FEDERAL FARM CREDIT BANKS FUNDING CORP 4.5 08/14/2026 0 0.00 0 <t< td=""><td>Coupon</td><td>10755</td><td>12/12/2023</td><td>FEDERAL HOME LOAN BANKS 4.75 06/12/2026</td><td>0</td><td>0.00</td><td>0</td></t<>	Coupon	10755	12/12/2023	FEDERAL HOME LOAN BANKS 4.75 06/12/2026	0	0.00	0
Coupon 10755 2/25/2024 FEDERAL FARM CREDIT BANKS FUNDING CORP 1.75 02/25/2025 0 0.00 0 Coupon 10755 10/1/2023 FEDERAL FARM CREDIT BANKS FUNDING CORP 2.51 04/01/2025 0 0.00 0 Coupon 10755 11/16/2023 FEDERAL FARM CREDIT BANKS FUNDING CORP 2.625 05/16/2024 0 0.00 0 Coupon 10755 11/18/2023 FEDERAL FARM CREDIT BANKS FUNDING CORP 4.5 17/18/2024 0 0.00 0 Coupon 10755 3/9/2024 FEDERAL FARM CREDIT BANKS FUNDING CORP 4.5 503/09/2026 0 0.00 0 Coupon 10755 10/28/2023 FEDERAL FARM CREDIT BANKS FUNDING CORP 4.75 03/09/2026 0 0.00 0 Coupon 10755 2/26/2024 FEDERAL FARM CREDIT BANKS FUNDING CORP 4.0 04/28/2026 0 0.00 0 Coupon 10755 2/26/2024 FEDERAL FARM CREDIT BANKS FUNDING CORP 4.0 04/28/2026 0 0.00 0 Coupon 10755 2/14/2024 FEDERAL FARM CREDIT BANKS FUNDING CORP 4.50 04/28/2026 0 0.00 0 0 <t< td=""><td>Coupon</td><td>10755</td><td>3/11/2024</td><td>FEDERAL HOME LOAN BANKS 4.625 09/11/2026</td><td>Ο</td><td>0.00</td><td></td></t<>	Coupon	10755	3/11/2024	FEDERAL HOME LOAN BANKS 4.625 09/11/2026	Ο	0.00	
Coupon 10755 10/1/2023 FEDERAL FARM CREDIT BANKS FUNDING CORP 2:51 04/01/2025 0 0.00 0 Coupon 10755 11/16/2023 FEDERAL FARM CREDIT BANKS FUNDING CORP 2:625 05/16/2024 0 0.00 0 Coupon 10755 11/18/2023 FEDERAL FARM CREDIT BANKS FUNDING CORP 4:5 11/18/2024 0 0.00 0 Coupon 10755 3/9/2024 FEDERAL FARM CREDIT BANKS FUNDING CORP 4:5 03/09/2026 0 0.00 0 Coupon 10755 10/28/2023 FEDERAL FARM CREDIT BANKS FUNDING CORP 4:75 03/09/2026 0 0.00 0 Coupon 10755 2/26/2024 FEDERAL FARM CREDIT BANKS FUNDING CORP 4:125 02/26/2026 0 0.00 0 Coupon 10755 2/14/2024 FEDERAL FARM CREDIT BANKS FUNDING CORP 4:105 09/14/2026 0 0.00 0 Coupon 10755 11/27/2023 FEDERAL FARM CREDIT BANKS FUNDING CORP 4:105 09/14/2026 0 0.00 0 Coupon 10755 11/27/2023 FEDERAL FARM CREDIT BANKS FUNDING CORP 4:105 09/14/2026 0 0 0 0	Coupon	10755	12/20/2023	FEDERAL FARM CREDIT BANKS FUNDING CORP 0.68 12/20/2023	0	0.00	0
Coupon 10755 11/16/2023 FEDERAL FARM CREDIT BANKS FUNDING CORP 2.625 05/16/2024 0 0.00 0 Coupon 10755 11/18/2023 FEDERAL FARM CREDIT BANKS FUNDING CORP 4.5 11/18/2024 0 0.00 0 Coupon 10755 3/9/2024 FEDERAL FARM CREDIT BANKS FUNDING CORP 4.75 03/09/2026 0 0.00 0 Coupon 10755 10/28/2023 FEDERAL FARM CREDIT BANKS FUNDING CORP 4.0 04/28/2026 0 0.00 0 Coupon 10755 2/26/2024 FEDERAL FARM CREDIT BANKS FUNDING CORP 4.125 02/26/2026 0 0.00 0 Coupon 10755 2/14/2024 FEDERAL FARM CREDIT BANKS FUNDING CORP 4.126 02/26/2026 0 0.00 0 Coupon 10755 2/14/2024 FEDERAL FARM CREDIT BANKS FUNDING CORP 4.126 02/26/2026 0 0.00 0 Coupon 10755 11/27/2023 FEDERAL FARM CREDIT BANKS FUNDING CORP 4.126 02/26/2026 0 0.00 0 Coupon 10755 11/27/2023 FEDERAL FARM CREDIT BANKS FUNDING CORP 4.126 02/2023 0 0.00 0	Coupon	10755	2/25/2024	FEDERAL FARM CREDIT BANKS FUNDING CORP 1.75 02/25/2025	0	0.00	
Coupon 10755 11/18/2023 FEDERAL FARM CREDIT BANKS FUNDING CORP 4.5 11/18/2024 0 0.00 0 Coupon 10755 3/9/2024 FEDERAL FARM CREDIT BANKS FUNDING CORP 4.75 03/09/2026 0 0.00 0 Coupon 10755 10/28/2023 FEDERAL FARM CREDIT BANKS FUNDING CORP 4.0 04/28/2026 0 0.00 0 Coupon 10755 2/26/2024 FEDERAL FARM CREDIT BANKS FUNDING CORP 4.125 02/26/2026 0 0.00 0 Coupon 10755 2/14/2024 FEDERAL FARM CREDIT BANKS FUNDING CORP 4.5 08/14/2026 0 0.00 0 Coupon 10755 2/14/2024 FEDERAL FARM CREDIT BANKS FUNDING CORP 4.5 08/14/2026 0 0.00 0 Coupon 10755 2/14/2024 FEDERAL FARM CREDIT BANKS FUNDING CORP 4.125 08/14/2026 0 0.00 0 Coupon 10755 11/27/2023 FEDERAL FARM CREDIT BANKS FUNDING CORP 4.125 08/14/2026 0 0.00 0 Coupon 10755 11/6/2023 FEDERAL FARM CREDIT BANKS FUNDING CORP 4.125 08/14/2023 0 0.00 0	Coupon	10755	10/1/2023	FEDERAL FARM CREDIT BANKS FUNDING CORP 2.51 04/01/2025	0	0.00	0
Coupon 10755 3/9/2024 FEDERAL FARM CREDIT BANKS FUNDING CORP 4.75 03/09/2026 0 0.00 0 Coupon 10755 10/28/2023 FEDERAL FARM CREDIT BANKS FUNDING CORP 4.0 04/28/2026 0 0.00 0 Coupon 10755 2/26/2024 FEDERAL FARM CREDIT BANKS FUNDING CORP 4.125 02/26/2026 0 0.00 0 Coupon 10755 2/14/2024 FEDERAL FARM CREDIT BANKS FUNDING CORP 4.5 08/14/2026 0 0.00 0 Coupon 10755 2/14/2023 FEDERAL FARM CREDIT BANKS FUNDING CORP 4.5 08/14/2026 0 0.00 0 Coupon 10755 11/27/2023 FEDERAL HOME LOAN MORTGAGE CORP 0.25 11/27/2023 0 0.00 0 Coupon 10755 11/6/2023 FEDERAL HOME LOAN MORTGAGE CORP 0.25 11/06/2023 0 0.00 0 Coupon 10755 12/4/2023 FEDERAL HOME LOAN MORTGAGE CORP 0.25 12/04/2023 0 0.00 0 Coupon 10755 10/31/2023 UNITED STATES TREASURY 1.5 10/31/2024 0 0.00 0 Coupon 10755	Coupon	10755	11/16/2023	FEDERAL FARM CREDIT BANKS FUNDING CORP 2.625 05/16/2024	0	0.00	
Coupon 10755 10/28/2023 FEDERAL FARM CREDIT BANKS FUNDING CORP 4.0 04/28/2026 0 0.00 0 Coupon 10755 2/26/2024 FEDERAL FARM CREDIT BANKS FUNDING CORP 4.125 02/26/2026 0 0.00 0 Coupon 10755 2/14/2024 FEDERAL FARM CREDIT BANKS FUNDING CORP 4.5 08/14/2026 0 0.00 0 Coupon 10755 11/27/2023 FEDERAL NATIONAL MORTGAGE ASSOCIATION 0.25 11/27/2023 0 0.00 0 Coupon 10755 10/16/2023 FEDERAL HOME LOAN MORTGAGE CORP 0.125 10/16/2023 0 0.00 0 Coupon 10755 11/6/2023 FEDERAL HOME LOAN MORTGAGE CORP 0.25 11/06/2023 0 0.00 0 Coupon 10755 12/4/2023 FEDERAL HOME LOAN MORTGAGE CORP 0.25 12/04/2023 0 0.00 0 Coupon 10755 10/31/2023 UNITED STATES TREASURY 1.5 10/31/2024 0 0.00 0 Coupon 10755 10/31/2023 UNITED STATES TREASURY 0.125 10/15/2023 0 0.00 0 Coupon 10755	Coupon		11/18/2023	FEDERAL FARM CREDIT BANKS FUNDING CORP 4.5 11/18/2024	0	0.00	0
Coupon 10755 2/26/2024 FEDERAL FARM CREDIT BANKS FUNDING CORP 4.125 02/26/2026 0 0.00 0 Coupon 10755 2/14/2024 FEDERAL FARM CREDIT BANKS FUNDING CORP 4.5 08/14/2026 0 0.00 0 Coupon 10755 11/27/2023 FEDERAL NATIONAL MORTGAGE ASSOCIATION 0.25 11/27/2023 0 0.00 0 Coupon 10755 10/16/2023 FEDERAL HOME LOAN MORTGAGE CORP 0.125 10/16/2023 0 0.00 0 Coupon 10755 11/6/2023 FEDERAL HOME LOAN MORTGAGE CORP 0.25 11/06/2023 0 0.00 0 Coupon 10755 12/4/2023 FEDERAL HOME LOAN MORTGAGE CORP 0.25 12/04/2023 0 0.00 0 Coupon 10755 10/31/2023 UNITED STATES TREASURY 1.5 10/31/2024 0 0.00 0 Coupon 10755 12/31/2023 UNITED STATES TREASURY 1.5 10/15/2023 0 0.00 0 Coupon 10755 10/15/2023 UNITED STATES TREASURY 0.125 10/15/2023 0 0.00 0 Coupon 10755 12/15/2024	Coupon		3/9/2024	FEDERAL FARM CREDIT BANKS FUNDING CORP 4.75 03/09/2026	0	0.00	
Coupon 10755 2/14/2024 FEDERAL FARM CREDIT BANKS FUNDING CORP 4.5 08/14/2026 0 0.00 0 Coupon 10755 11/27/2023 FEDERAL NATIONAL MORTGAGE ASSOCIATION 0.25 11/27/2023 0 0.00 0 Coupon 10755 10/16/2023 FEDERAL HOME LOAN MORTGAGE CORP 0.125 10/16/2023 0 0.00 0 Coupon 10755 11/6/2023 FEDERAL HOME LOAN MORTGAGE CORP 0.25 11/06/2023 0 0.00 0 Coupon 10755 12/4/2023 FEDERAL HOME LOAN MORTGAGE CORP 0.25 12/04/2023 0 0.00 0 Coupon 10755 10/31/2023 UNITED STATES TREASURY 1.5 10/31/2024 0 0.00 0 Coupon 10755 12/31/2023 UNITED STATES TREASURY 1.75 12/31/2024 0 0.00 0 Coupon 10755 10/15/2023 UNITED STATES TREASURY 0.125 10/15/2023 0 0.00 0 Coupon 10755 12/15/2023 UNITED STATES TREASURY 0.125 12/15/2023 0 0.00 0 Coupon 10755 1/15/2024 UNI	Coupon	10755			0	0.00	0
Coupon 10755 11/27/2023 FEDERAL NATIONAL MORTGAGE ASSOCIATION 0.25 11/27/2023 0 0.00 0 Coupon 10755 10/16/2023 FEDERAL HOME LOAN MORTGAGE CORP 0.125 10/16/2023 0 0.00 0 Coupon 10755 11/6/2023 FEDERAL HOME LOAN MORTGAGE CORP 0.25 11/06/2023 0 0.00 0 Coupon 10755 12/4/2023 FEDERAL HOME LOAN MORTGAGE CORP 0.25 12/04/2023 0 0.00 0 Coupon 10755 10/31/2023 UNITED STATES TREASURY 1.5 10/31/2024 0 0.00 0 Coupon 10755 12/31/2023 UNITED STATES TREASURY 1.75 12/31/2024 0 0.00 0 Coupon 10755 10/15/2023 UNITED STATES TREASURY 0.125 10/15/2023 0 0.00 0 Coupon 10755 12/15/2023 UNITED STATES TREASURY 0.125 10/15/2023 0 0.00 0 Coupon 10755 1/15/2024 UNITED STATES TREASURY 0.125 01/15/2024 0 0.00 0 Coupon 10755 3/15/2024 UNITED STATES TRE	Coupon	10755	2/26/2024	FEDERAL FARM CREDIT BANKS FUNDING CORP 4.125 02/26/2026	0	0.00	
Coupon 10755 10/16/2023 FEDERAL HOME LOAN MORTGAGE CORP 0.125 10/16/2023 0 0.00 0 Coupon 10755 11/6/2023 FEDERAL HOME LOAN MORTGAGE CORP 0.25 11/06/2023 0 0.00 0 Coupon 10755 12/4/2023 FEDERAL HOME LOAN MORTGAGE CORP 0.25 12/04/2023 0 0.00 0 Coupon 10755 10/31/2023 UNITED STATES TREASURY 1.5 10/31/2024 0 0.00 0 Coupon 10755 12/31/2023 UNITED STATES TREASURY 1.75 12/31/2024 0 0.00 0 Coupon 10755 10/15/2023 UNITED STATES TREASURY 0.125 10/15/2023 0 0.00 0 Coupon 10755 12/15/2023 UNITED STATES TREASURY 0.125 12/15/2023 0 0.00 0 Coupon 10755 1/15/2024 UNITED STATES TREASURY 0.125 01/15/2024 0 0.00 0 Coupon 10755 2/15/2024 UNITED STATES TREASURY 0.125 02/15/2024 0 0.00 0 Coupon 10755 3/15/2024 UNITED STATES TREASURY 0.25 03/1	Coupon		2/14/2024	FEDERAL FARM CREDIT BANKS FUNDING CORP 4.5 08/14/2026	0		0
Coupon 10755 11/6/2023 FEDERAL HOME LOAN MORTGAGE CORP 0.25 11/06/2023 0 0.00 0 Coupon 10755 12/4/2023 FEDERAL HOME LOAN MORTGAGE CORP 0.25 12/04/2023 0 0.00 0 Coupon 10755 10/31/2023 UNITED STATES TREASURY 1.5 10/31/2024 0 0.00 0 Coupon 10755 12/31/2023 UNITED STATES TREASURY 1.75 12/31/2024 0 0.00 0 Coupon 10755 10/15/2023 UNITED STATES TREASURY 0.125 10/15/2023 0 0.00 0 Coupon 10755 12/15/2023 UNITED STATES TREASURY 0.125 12/15/2023 0 0.00 0 Coupon 10755 1/15/2024 UNITED STATES TREASURY 0.125 01/15/2024 0 0.00 0 Coupon 10755 2/15/2024 UNITED STATES TREASURY 0.125 02/15/2024 0 0.00 0 Coupon 10755 3/15/2024 UNITED STATES TREASURY 0.25 03/15/2024 0 0.00 0 Coupon 10755 10/15/2023 UNITED STATES TREASURY 0.375 04/15/2024 <td>Coupon</td> <td></td> <td>11/27/2023</td> <td>FEDERAL NATIONAL MORTGAGE ASSOCIATION 0.25 11/27/2023</td> <td>0</td> <td>0.00</td> <td></td>	Coupon		11/27/2023	FEDERAL NATIONAL MORTGAGE ASSOCIATION 0.25 11/27/2023	0	0.00	
Coupon 10755 12/4/2023 FEDERAL HOME LOAN MORTGAGE CORP 0.25 12/04/2023 0 0.00 0 Coupon 10755 10/31/2023 UNITED STATES TREASURY 1.5 10/31/2024 0 0.00 0 Coupon 10755 12/31/2023 UNITED STATES TREASURY 1.75 12/31/2024 0 0.00 0 Coupon 10755 10/15/2023 UNITED STATES TREASURY 0.125 10/15/2023 0 0.00 0 Coupon 10755 12/15/2023 UNITED STATES TREASURY 0.125 12/15/2023 0 0.00 0 Coupon 10755 1/15/2024 UNITED STATES TREASURY 0.125 01/15/2024 0 0.00 0 Coupon 10755 2/15/2024 UNITED STATES TREASURY 0.125 02/15/2024 0 0.00 0 Coupon 10755 3/15/2024 UNITED STATES TREASURY 0.25 03/15/2024 0 0.00 0 Coupon 10755 10/15/2023 UNITED STATES TREASURY 0.25 03/15/2024 0 0.00 0 Coupon 10755 10/15/2023 UNITED STATES TREASURY 0.375 04/15/2024	Coupon	10755	10/16/2023	FEDERAL HOME LOAN MORTGAGE CORP 0.125 10/16/2023	0	0.00	0
Coupon 10755 10/31/2023 UNITED STATES TREASURY 1.5 10/31/2024 0 0.00 0 Coupon 10755 12/31/2023 UNITED STATES TREASURY 1.75 12/31/2024 0 0.00 0 Coupon 10755 10/15/2023 UNITED STATES TREASURY 0.125 10/15/2023 0 0.00 0 Coupon 10755 12/15/2023 UNITED STATES TREASURY 0.125 12/15/2023 0 0.00 0 Coupon 10755 1/15/2024 UNITED STATES TREASURY 0.125 01/15/2024 0 0.00 0 Coupon 10755 2/15/2024 UNITED STATES TREASURY 0.125 02/15/2024 0 0.00 0 Coupon 10755 3/15/2024 UNITED STATES TREASURY 0.25 03/15/2024 0 0.00 0 Coupon 10755 10/15/2023 UNITED STATES TREASURY 0.375 04/15/2024 0 0.00 0 Coupon 10755 10/15/2023 UNITED STATES TREASURY 0.375 04/15/2024 0 0.00 0	Coupon	10755	11/6/2023	FEDERAL HOME LOAN MORTGAGE CORP 0.25 11/06/2023	0	0.00	
Coupon 10755 12/31/2023 UNITED STATES TREASURY 1.75 12/31/2024 0 0.00 0 Coupon 10755 10/15/2023 UNITED STATES TREASURY 0.125 10/15/2023 0 0.00 0 Coupon 10755 12/15/2023 UNITED STATES TREASURY 0.125 12/15/2023 0 0.00 0 Coupon 10755 1/15/2024 UNITED STATES TREASURY 0.125 01/15/2024 0 0.00 0 Coupon 10755 2/15/2024 UNITED STATES TREASURY 0.125 02/15/2024 0 0.00 0 Coupon 10755 3/15/2024 UNITED STATES TREASURY 0.25 03/15/2024 0 0.00 0 Coupon 10755 10/15/2023 UNITED STATES TREASURY 0.375 04/15/2024 0 0.00 0	Coupon	10755	12/4/2023	FEDERAL HOME LOAN MORTGAGE CORP 0.25 12/04/2023	0	0.00	0
Coupon 10755 10/15/2023 UNITED STATES TREASURY 0.125 10/15/2023 0 0.00 0 Coupon 10755 12/15/2023 UNITED STATES TREASURY 0.125 12/15/2023 0 0.00 0 Coupon 10755 1/15/2024 UNITED STATES TREASURY 0.125 01/15/2024 0 0.00 0 Coupon 10755 2/15/2024 UNITED STATES TREASURY 0.125 02/15/2024 0 0.00 0 Coupon 10755 3/15/2024 UNITED STATES TREASURY 0.25 03/15/2024 0 0.00 0 Coupon 10755 10/15/2023 UNITED STATES TREASURY 0.375 04/15/2024 0 0.00 0	Coupon	10755		UNITED STATES TREASURY 1.5 10/31/2024	0	0.00	
Coupon 10755 12/15/2023 UNITED STATES TREASURY 0.125 12/15/2023 0 0.00 0 Coupon 10755 1/15/2024 UNITED STATES TREASURY 0.125 01/15/2024 0 0.00 0 Coupon 10755 2/15/2024 UNITED STATES TREASURY 0.125 02/15/2024 0 0.00 0 Coupon 10755 3/15/2024 UNITED STATES TREASURY 0.25 03/15/2024 0 0.00 0 Coupon 10755 10/15/2023 UNITED STATES TREASURY 0.375 04/15/2024 0 0.00 0	Coupon	10755		UNITED STATES TREASURY 1.75 12/31/2024	0	0.00	
Coupon 10755 1/15/2024 UNITED STATES TREASURY 0.125 01/15/2024 0 0.00 0 Coupon 10755 2/15/2024 UNITED STATES TREASURY 0.125 02/15/2024 0 0.00 0 Coupon 10755 3/15/2024 UNITED STATES TREASURY 0.25 03/15/2024 0 0.00 0 Coupon 10755 10/15/2023 UNITED STATES TREASURY 0.375 04/15/2024 0 0.00 0	Coupon	10755	10/15/2023	UNITED STATES TREASURY 0.125 10/15/2023	0	0.00	
Coupon 10755 2/15/2024 UNITED STATES TREASURY 0.125 02/15/2024 0 0.00 0 Coupon 10755 3/15/2024 UNITED STATES TREASURY 0.25 03/15/2024 0 0.00 0 Coupon 10755 10/15/2023 UNITED STATES TREASURY 0.375 04/15/2024 0 0.00 0	Coupon			UNITED STATES TREASURY 0.125 12/15/2023	0	0.00	
Coupon 10755 3/15/2024 UNITED STATES TREASURY 0.25 03/15/2024 0 0.00 0 Coupon 10755 10/15/2023 UNITED STATES TREASURY 0.375 04/15/2024 0 0.00 0	Coupon	10755	1/15/2024	UNITED STATES TREASURY 0.125 01/15/2024	0	0.00	0
Coupon 10755 10/15/2023 UNITED STATES TREASURY 0.375 04/15/2024 0 0.00 0	Coupon	10755	2/15/2024	UNITED STATES TREASURY 0.125 02/15/2024	0	0.00	
	Coupon	10755	3/15/2024	UNITED STATES TREASURY 0.25 03/15/2024	0		0
Coupon 10755 11/15/2023 UNITED STATES TREASURY 0.25 05/15/2024 0 0.00 0	Coupon			· ·			
	Coupon	10755	11/15/2023	UNITED STATES TREASURY 0.25 05/15/2024	0	0.00	0

Appendix D Investments: Transaction Summary (10/1/2023-3/31/2024)

Т	Account Short ype Name	Trade Date	Description	Quantity	Price	Amount
Coupon	10755	12/15/2023	UNITED STATES TREASURY 0.25 06/15/2024	0	0.00	0
Coupon	10755	2/15/2024	UNITED STATES TREASURY 0.375 08/15/2024	0	0.00	0
Coupon	10755	1/15/2024	UNITED STATES TREASURY 1.125 01/15/2025	0	0.00	0
Coupon	10755	10/31/2023	UNITED STATES TREASURY 2.5 04/30/2024	0	0.00	0
Coupon	10755	11/15/2023	UNITED STATES TREASURY 2.75 05/15/2025	0	0.00	0
Coupon	10755	12/15/2023	UNITED STATES TREASURY 2.875 06/15/2025	0	0.00	0
Coupon	10755	1/15/2024	UNITED STATES TREASURY 3.0 07/15/2025	0	0.00	0
Coupon	10755	2/15/2024	UNITED STATES TREASURY 3.125 08/15/2025	0	0.00	0
Coupon	10755	3/15/2024	UNITED STATES TREASURY 3.5 09/15/2025	0	0.00	0
Coupon	10755	10/15/2023	UNITED STATES TREASURY 4.25 10/15/2025	0	0.00	Ο
Coupon	10755	1/15/2024	UNITED STATES TREASURY 3.875 01/15/2026	0	0.00	0
Coupon	10755	10/15/2023	UNITED STATES TREASURY 3.75 04/15/2026	0	0.00	Ο
Coupon	10755	11/15/2023	UNITED STATES TREASURY 3.625 05/15/2026	0	0.00	0
Coupon	10755	12/15/2023	UNITED STATES TREASURY 4.125 06/15/2026	0	0.00	0
Coupon	10755	1/15/2024	UNITED STATES TREASURY 4.5 07/15/2026	0	0.00	0
Coupon Tota	al					0
Maturity	10755	3/8/2024	FEDERAL HOME LOAN BANKS 3.25 03/08/2024	-1,000,000	100.00	1,000,000
Maturity	10755	11/9/2023	FEDERAL HOME LOAN BANKS 0.5 11/09/2023	-1,000,000	100.00	1,000,000
Maturity	10755	12/20/2023	FEDERAL FARM CREDIT BANKS FUNDING CORP 0.68 12/20/2023	-1,000,000	100.00	1,000,000
Maturity	10755	11/27/2023	FEDERAL NATIONAL MORTGAGE ASSOCIATION 0.25 11/27/2023	-800,000	100.00	800,000
Maturity	10755	10/16/2023	FEDERAL HOME LOAN MORTGAGE CORP 0.125 10/16/2023	-780,000	100.00	780,000
Maturity	10755	11/6/2023	FEDERAL HOME LOAN MORTGAGE CORP 0.25 11/06/2023	-1,000,000	100.00	1,000,000
Maturity	10755	12/4/2023	FEDERAL HOME LOAN MORTGAGE CORP 0.25 12/04/2023	-1,000,000	100.00	1,000,000
Maturity	10755	10/15/2023	UNITED STATES TREASURY 0.125 10/15/2023	-1,000,000	100.00	1,000,000
Maturity	10755	12/15/2023	UNITED STATES TREASURY 0.125 12/15/2023	-1,000,000	100.00	1,000,000
Maturity	10755	1/15/2024	UNITED STATES TREASURY 0.125 01/15/2024	-1,000,000	100.00	1,000,000
Maturity	10755	2/15/2024	UNITED STATES TREASURY 0.125 02/15/2024	-1,000,000	100.00	1,000,000
Maturity	10755	3/15/2024	UNITED STATES TREASURY 0.25 03/15/2024	-1,000,000	100.00	1,000,000
Maturity Tot	al					11,580,000
Grand Total						-829,579

Appendix D Investments: Descriptions

The Board-adopted Investment Policy identifies safety of principal as the foremost objective of the investment program. Steps are taken to ensure the safety of principal including limiting investments to the safest types of securities and diversifying the investment portfolio so any potential risk is insignificant.

Investment Descriptions

North Carolina Capital Management Trust: Government Portfolio: The North Carolina Capital Management Trust is a SEC registered money market mutual fund. Shares of the portfolio are offered exclusively to local governments, public authorities, and similar entities. The investment objective of the Government Portfolio is to obtain as high a level of current income as is consistent with the preservation of capital and liquidity and to maintain a constant net asset value (NAV) of \$1.00 per share.

North Carolina Investment Pool: This is a commingled local government investment pool (LGIP) established to invest idle funds in various short-term investments in accordance with North Carolina General Statutes. It operates similarly to a money market mutual fund, although it is not registered with the SEC. This pool combines the cash of participating jurisdictions and invests the cash in securities allowed under North Carolina's laws. This pool's goal objective is to maintain a constant NAV of \$1.00 per share.

North Carolina CLASS: Buncombe County invested in this pool in January 2024. The purpose of North Carolina CLASS is to provide a commingled investment pool established by interlocal agreement in accordance with North Carolina law permitting Local Government Units to pool idle funds in order to invest such funds and earn interest in accordance with, and as permitted by, the provisions of Section 159-30 of Article 3 of Chapter 159 of the General Statutes of North Carolina, as amended and as may be further amended from time to time ("N.C.G.S.") entitled "The Local Government Budget and Fiscal Control Act". This pool's goal objective is to maintain a constant NAV of \$1.00 per share.

Chandler: Investment management company that handles all other County investments. Chandler follows the County's investment policy and state statute when making investments and provides a quarterly compliance report stating such.

Compliance Statement

This is a statement of compliance with the Investment Policy of Buncombe County. The Investment Policy outlines the objectives, guidelines, and procedures for the management of the County's funds. The Investment Policy is reviewed annually and updated as necessary to reflect changes in the County's financial situation, risk tolerance, and market conditions. The Investment Policy is intended to ensure that the company's funds are invested prudently, diversely, and ethically, in accordance with all relevant laws and with the County's mission and values.

The undersigned hereby certifies that, to the best of their knowledge and belief, all investments made by or on behalf of Buncombe County during the period from January 1, 2024 to March 31, 2024 were in compliance with the Investment Policy. The undersigned also certifies that they have exercised due diligence and care in selecting, monitoring, and evaluating the performance of the investment managers and custodians. The undersigned further certifies that they have reported any deviations from the Investment Policy by including a schedule of such deviations herein along with justification and timetable for resolution.

■All transactions and holdings are in compliance with County Policy and North Carolina General Statutes

□Not all transactions and holdings are in compliance with County Policy and North Carolina General Statutes. Deviations have been listed below along with justification and resolution details:

Transaction/Holding	Justification	Resolution
N/A	N/A	N/A

Melissa Moore

Finance Director

Appendix E General Fund Budget Amendments

Adopted General Fund Budget:	7/1/2023 \$	430,420,441
First Quarter Amendments:		
State funding for LGBTQ+ quit tobacco digital media campaign		
(HHS)	August	17,899
Budget Carryforwards	September	4,947,181
Second Quarter Amendments:		
Education support (Education)	October	-
State funding for extentsion of community-based programs to		
prevent opioid overdoses (HHS)	October	19,847
Vehicle Budget Carryforwards	October	679,605
County Match for Sustainability Grant (Existing Budget)	November	-
Knuckle Deep Barbecue Festival donation for the Holiday Gifting		
Program (HHS)	November	16,424
Friend of Pack Library donation for One Book event (Library)	December	9,000
County Match for Sheriff's Office Grant (Existing Budget)	December	-
Third Quarter Amendments:		
Downtown Asheville patrol on Fridays and Saturdays (Sheriff's		
Office)	January	56,000
Federal Emergency Management Agency funding for the North		
Carolina Urban Search and Rescue Task Force 2 (EMS)	February	121,770
COVID-19 vaccination costs which are no longer funding by the		
Federal Government but reimbursed by billing private insurance		
companies and medicare (HHS)	February	220,000
School Consolidation Feasibility Study (Education)	March	301,543
Amended General Fund Budget	3/31/2024 \$	436,809,710

Appendix F Fund Report

SUMMARY ANNUAL FUNDS	Annual Budget	Revenue		Expenditures	
FUND		YTD Actual	% of Budget	YTD Actual	% of Budget
100 General	436,809,710	343,768,398	78.7%	299,336,428	68.5%
120 Air Quality	1,116,668	928,881	83.2%	782,977	70.1%
220 Occupancy Tax	40,000,000	23,947,006	59.9%	23,947,006	59.9%
221 Reappraisal Reserve Fund	739,388	625,000	84.5%	234,899	31.8%
223 911	2,392,087	144,820	6.1%	673,080	28.1%
225 ROD Automation	150,050	109,747	73.1%	80,602	53.7%
226 Register of Deeds	400,000	187,425	46.9%	168,989	42.2%
228 Special Taxing Districts	67,274,346	53,390,606	79.4%	45,085,181	67.0%
229 Opioid Settlement	2,711,995	5,516,657	203.4%	1,860,814	68.6%
230 Transportation	6,847,368	1,490,846	21.8%	2,729,768	39.9%
231 Woodfin PDF	788,428	312,099	39.6%	293,254	37.2%
270 Forfeitures	120,000	377,440	314.5%	108,326	90.3%
272 Sondley Estate Trust Fund	-	15,511	0.0%	-	0.0%
273 School Fines and Forfeitures	2,000,000	1,052,362	52.6%	940,675	47.0%
276 Representative Payee	500,000	512,143	102.4%	379,145	75.8%
466 Solid Waste	15,920,499	9,507,479	59.7%	8,409,749	52.8%
469 Inmate Commissary	483,587	268,373	55.5%	278,520	57.6%
480 Health and Dental Insurance	38,574,241	29,182,024	75.7%	29,285,551	75.9%
481 LGERS Stabilization	298,000	-	0.0%	-	0.0%
482 Medicare Benefits	790,000	768,886	97.3%	697,447	88.3%
483 Workers' Compensation	865,419	859,893	99.4%	913,695	105.6%
484 Property and Liability Insurance	2,340,391	1,744,543	74.5%	1,397,989	59.7%
575 Inmate Trust	-	218	0.0%	-	0.0%
467 Real-Time Intelligence Center	169,000	87,053	51.5%	151,370	89.6%
577 Municipal Tax Collections	-	98,229,721	0.0%	97,662,854	0.0%
Total Annual Funds	621,291,177	573,027,131	92.2%	515,418,316	83.0%

SUMMARY MULTI-YEAR FUNDS	Annual Budget	Revenue		Expenditures	
FUND		LTD Actual	% of Budget	LTD Actual	% of Budget
224 Special Programs	67,580,099	43,223,834	64.0%	24,633,534	36.5%
326 Public School Capital Needs Fund	357,058,427	292,539,774	81.9%	261,542,761	73.2%
327 Grant Projects	133,103,410	105,510,463	79.3%	85,039,175	64.2%
333 AB Tech	207,072,821	199,397,511	96.3%	176,014,132	85.0%
335 Public School ADM Sales Tax and Lottery Projects	85,411,358	66,092,602	77.4%	66,683,166	77.5%
341 Capital Project	143,784,921	67,019,202	46.6%	49,053,548	34.1%
342 Landfill Capital Projects	18,705,306	18,693,091	99.9%	16,607,858	88.8%
343 Housing/Open Space Bond Projects	17,460,189	-	0.0%	177,233	1.0%
Total Multi-Year Funds	1.030.176.531	792.476.477	76.9%	679.751.406	66.0%

Appendix G Department Report

SUMMARY ANNUAL FUNDS	Annual Budget	Revenue		Expenditures	Expenditures	
FUND		YTD Actual	% of Budget	YTD Actual	% of Budget	
Cultural and Recreational	525,680	466,624	88.8%	7,372,001	67.5%	
Debt	2,673,251	3,284	0.1%	2,940,190	14.8%	
Economic & Physical Development	4,699,079	5,051,376	107.5%	6,202,531	59.1%	
Education	-	-	0.0%	91,308,106	74.7%	
General Government	15,418,842	9,525,991	61.8%	48,811,570	67.6%	
General Revenues	316,076,164	285,807,352	90.4%	-	0.0%	
Human Services	48,350,406	30,048,295	62.1%	66,965,828	69.5%	
Other Financing Sources and Uses	34,048,389	2,520,955	7.4%	12,571,475	88.3%	
Public Safety	15,017,899	10,344,521	68.9%	63,164,727	69.8%	
Total Annual Funds	436,809,710	343,768,398	78.7%	299,336,428	68.5%	

Referenced Financial Policies

Fund Balance Policy

Debt Policy

Investment Policy

Debt Transparency Dashboard