

Sustainability Plan and Update





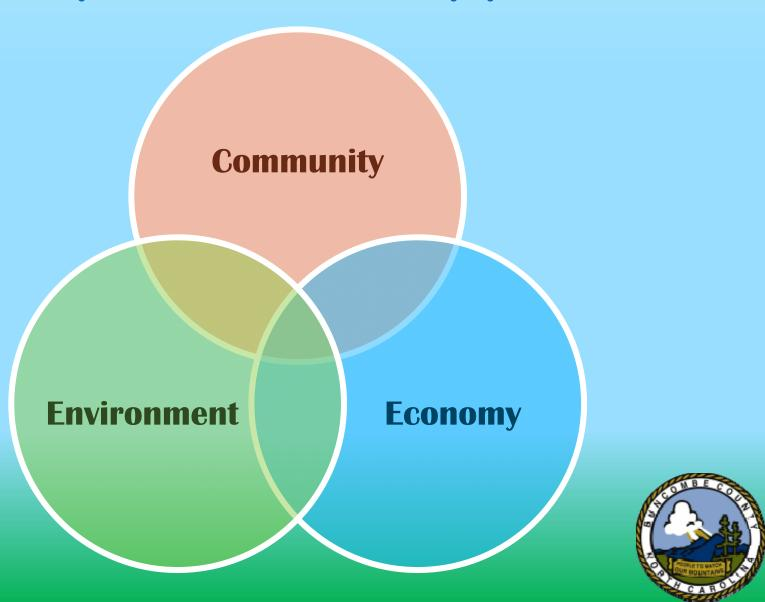
What Is the Process?

Sustainability Assessment

Create Plan

Implementation

Comprehensive Approach



Sustainability Partnership









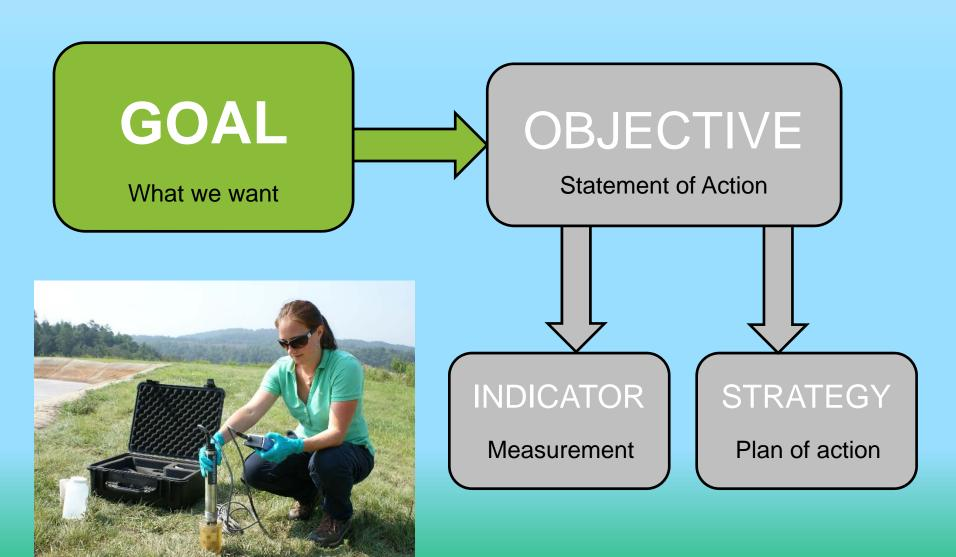
Goals

- Quality Education
- Healthy Living
- Affordable, Green, and Livable Housing
- Citizen Involvement
- Equity in Access
- Safe, Resilient Community

- Conservation and Restoration of Natural Resources
- Pollution and Waste Prevention
- Accessible and Efficient Transportation Network
- Thriving Local Food Systems
- Robust Local Economy
- Responsive Workforce Development



Measuring Progress





 Revised and refined the goals and objectives

 Provided framework in which each objective has one indicator that will track the progress over the five year time period

 Identified specific strategies for accomplishing each objective



SAFE RESILIENT COMMUNITY

INDICATOR

STRATEGY

OBJECTIVES:

 Ensure timely emergency service response.

 Offer alternatives to incarceration. including specialized courts and diversion programs.

 Promote crime prevention through site assessments for residences and businesses.

 Ensure public safety personnel are trained and prepared for emergencies.

 Engage the community as a partner through Community Policing activities.

of critical facilities outside high hazard areas

Average response time for Buncombe County Sheriff's Department emergency calls

Provide deputies with adequate training and equipment to efficiently answer calls and use Resource Management Systems (RMS) to predict and schedule staff for high volume call times.

Number of alternatives to incarceration supported through Buncombe County

Partner with the courts, law enforcement, and local agencies to implement programming based on nationally recognized best practices.

Number of assessments made to improve safety and security of property and businesses

Continue to meet with the community using productive analytics including RMS to identify problem areas and offer safety assessment services.

Number of training hours for public safety personnel through the Buncombe County Public Safety Training

Offer training each year that is focused on current issues and officer needs such as defensive tactics. taser use, firearms, active shooter, and driver training.

> Number of Community Oriented Problem Solving (COPS) teams community meetings

Use COPS teams to identify and problem solve in areas with increased crime.

Critical facilities newly permitted to be located in the 100-year floodplain

Require a pre-application meeting for critical facilities locating in the 100-year floodplain to explain risks and

Ensure timely emergency response.

Average response time in minutes for BC Sheriff emergency calls

FY2010 FY2015

PROGRESS

Engage the Community as a partner through Community Policing activities.



Number of COPS teams community meetings in FY2015

33 total since 2012

Offer alternatives to incarceration, including specialized courts and diversion programs.



Number of alternatives to incarceration supported through BC in FY2016 compared to 7 alternatives in 2012

Promote crime prevention through site assessments for residences and businesses.

Number of assessments made by the BC Sheriff's Department in FY2015

55 total since 2011



Encourage the location of critical facilities outside high hazard areas.

Critical facility newly permitted in the 100-year floodplain in 2015 (the only critical facility permitted in the floodplain since 2012)



Ensure public safety personnel are trained and prepared for emergencies.

Number of training hours for public safety personnel in FY2016

17,870 total hours since FY2013





Annual Reports

GOAL OR %												
CHANGE IN												
5 YEARS	YEAR 1	YEAR 2	YEAR 3	YEAR 4	YEAR 5	OBJECTIVE	INDICATOR	STRATEGY A:	BASELINE	PERIOD	SOURCE	COMPARISON
								Provide				
								personalized				
							4-yr high school	graduation plans	Asheville		North Carolina	
						Increase	graduation rate	for all students	City: 85.4%	2015-	Department of	
						high school	(Asheville City	aligned to their	Buncombe	2016	Public	2010-2011:
						graduation	and Buncombe	career and	County:	school	Instruction	73.1% bcs,
						rate	County Schools).	college planning.	85.7%	year	(NCDPI)	73.7% acs
								Provide				
							Number of	opportunities for	Asheville		Asheville-	
						Increase	students enrolled	students to enroll	City - 87		Buncombe	
						access to	in college level	in college courses	students	2015-16	Technical	
						higher	courses in grades	during high	Buncombe	school	Community	
						education	9-12.	school.	Cty - 2802	year	College	
								Expand	2,766 total		Amy Barry,	
								accessible,	enrolled in		Executive	

- Monitor progress and update indicators
- Promote objectives and revisit strategies with Partners



